

DRAW WIRE SENSOR

"High strength stainless steel wire"

AWP 404



GENERAL FEATURES

- Different stroke (measuring) lengths between 0...1000 mm and 0...4200 mm
- ±0.1% FS linearity
- Potentiometric, 0-10 VDC, 4-20 mA or CANopen output options
- Redundant output option
- IP67 protection class
- Compact design and easy installation
- 2 m/s maximum speed
- Shock/vibration resistant
- Aluminum body









AWP 404 series draw wire sensors; consists of a rotary potentiometer which is controlled by stainless steel wire. They make measurement by pulling and rewinding stainless steel wire. They converts linear motion to potentiometric output.

The "A" series gives of 4-20 mA analog output, the "V" series gives of 0-10 VDC analog and the "C" series gives of CANopen signal output with the help of the converter card.

Optionally, redundant output, different cable length or socket model can be requested.

TECHNICAL SPECIFICATIONS					
,	Different measuring lengths between 01000 mm and 04200 mm	*Resistance	5 KΩ (standard), 10 KΩ		
		Measuring Type	Potentiometric		
*Supply Voltage	"A" and "V" models: 1230 VDC		Housing: Aluminum/plastic		
	CANopen output model: 1030 VDC	Materials	Measuring Wire: Stainless steel		
	Potentiometric output model: 42V max.	IP Protection Class	IP67		
*Output Signals	Potentiometric 0-10 VDC		Analog: 3x0,14 mm ² shielded cable or M12 socket		
	v = v · = v	*Electrical Connection			
Linearity	±0.1% FS	Operating Temp.	-25°C +85°C		
Maximum Speed	2 m/s	Relative Humudity	%95		
Required Force	5N	Weight	≈1400gr		

Note: The technical specifications indicated by (*) vary according to the selected model. The detailed code table is shown on page 4.

CANopen SPECIFICATIONS		
Resolution	23 Bit	
Communication profile	CiA 301	
Device Type	CANopen, CiA DS406	
Node ID	Between 1 and 127, it can be adjusted with LSS or SDO	
Baud Rate	10 kBit/s, 20 kBit/s, 50 kBit/s, 100 kBit/s, 125 kBit/s, 250 kBit/s, 500 kBit/s, 800 kBit/s, 1 Mbit/s	
PDO Data Rate	500 ms	
Error Control	Heartbeat, Emergency Message	
PDO	2 Tx PDO	
PDO Modes	Event/Time triggered, Synch/Asynch	
SDO	1 server	
Position Information	Object Dictionary 6004	
Termination Resistance	Optional, specify at the order stage.	

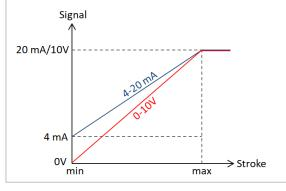
ELECTRICAL CONNECTIONS

Analog

0-10V or POTENTIOMETER Connection				
Signal	Cable Color	M12 5 pin socket		
Earth	Silver	Pin 1		
+V	Red	Pin 2		
0V	Black	Pin 3		
0-10V / Pot	Yellow	Pin 4		
-	=	Pin 5		

4-20 mA Connection				
Signal	Cable Color	M12 5 pin socket		
Earth	Silver	Pin 1		
+V	Red	Pin 2		
-	=	Pin 3		
4-20 mA	Yellow	Pin 4		
-	-	Pin 5		

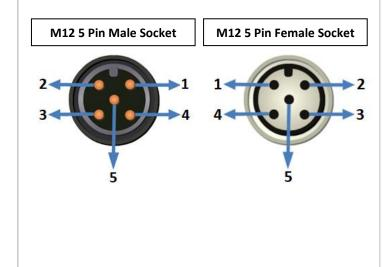
- * 1 pcs M12 5 pin male connector is used as standard for single output models
- * Redundant models have two outputs. 1 pcs M12 5 pin male and 1 pcs M12 5 pin female sockets are used as standard.
- * Different socket models can be requested optionally.



CANopen

Signal	Cable Color	M12-5 Pin Socket
CAN_SHIELD	Silver (mesh)	Pin 1
+V (1030 VDC)	Red	Pin 2
GND (0V)	Black	Pin 3
CAN_H	Yellow	Pin 4
CAN_L	Green	Pin 5

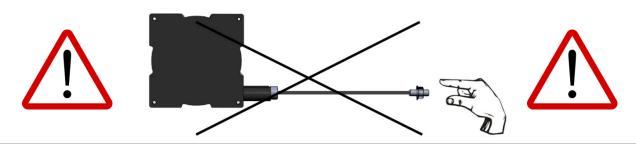
- * CANopen models have 2 outputs. 1 pcs M12 5 pin male and 1 pcs M12 5 pin female sockets are used as standard.
- * Different socket models can be requested optionally.



MECHANICAL DIMENSIONS (mm) 4.20 35 35 36 151

MOUNTING AND WARNINGS

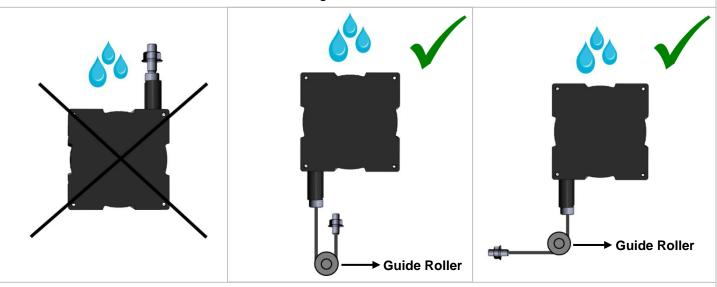
1. Never release the wire after pulling. Otherwise, the coil spring will be damaged.



2. Mount the sensor according to the mounting directions shown below.



3. If there is a trickle of water (like a rain), the wire outlet must not be a drip of water upstream. If needed please use guide rollers.



4. The wire should not be pulled in angular. If needed, please use guide rollers.



Important Note(!): Failure to comply with these recommendations, the malfunctions that may occur will not be under the warranty.

SAMPLE APPLICATION FIELDS

- **Elevators**
- Press machines
- Crane systems
- Wood processing machines
- Marble processing machines
- Storage positioning
- Dam protections
- Sluice gate control
- Air compressors





- Lifting platforms
- technologies (operating table etc.)

Glass processing machines

- **Forklifts**
- Screw machines
- Paper machines
- Sewing machines
- Hydraulic machines

- Sheet metal machines
- **Printing machines**
- Horizontal control equipments
- Construction machines
- Industrial robots
- Injection machines
- X-Y axis displacement
- Liquid level measurements and position control

: 4-20 mA

: CANopen













PRODUCT CODE

Output Type Cable or Socket Direction Resistance (1) No Code: Single Output Dual : Redundant B: From backside 5K: 5 KΩ (standard) Model Output) S: From side **10K:** 10 KΩ **AWP 404** XX XXX XX XX X X **Output Signals** Stroke Length Electrical Connection(2) No Code: Potentiometric Different measuring lengths between 3M : 3 m cable : 0-10 VDC V

0...1000 mm and 0...4200 mm

5M : 5 m cable **10M** : 10 m cable

S13F: M12 5 pin female socket S13M: M12 5 pin male socket

S13FM: M12 5 pin female + M12 5 pin male

socket (available on redundant and CANopen models)

Α

c

- (1) For other resistance options, please contact us.
- (2) The product can be requested with cable or socket.

As standard;

Tel: 021 66 39 39 00 Mobile: 0912 147 3023

www.ali5.ir

For single output models, 1 pcs M12 5 pin male socket (S13M) is used.

For redundant and CANopen output models, 1 pcs M12 5 pin female + 1 pcs M12 5 pin male socket (S13FM) is used. However, different socket combinations may be requested as in the examples below.

Please contact us for any other socket model other than M12.

Sample 1: AWP 404-4000-5K-S13M-S-A-DUAL

AWP 404 series, 4000 mm stroke, 5K resistance, 2 pcs M12 5 pin male socket, side socket outlet, current output, redundant

Sample 2: AWP 404-4000-5K-S13FM-B-C-DUAL

AWP 404 series, 4000 mm stroke, 5K resistance, 1 pcs M12 5 pin female + 1 pcs M12 5 pin male socket, backside socket outlet, CAN output, redundant Sample 3:

AWP 404-4000-5K-3M-S-A-DUAL

AWP 404 series, 4000 mm stroke, 5K resistance, 3 meters cable output, side cable outlet, current output, redundant

Atek Sensor Technologies



Tuzla KOSB Organize Sanayi Bolgesi Melek Aras Bulvari, No:67 34956 Tuzla-İstanbul / TURKEY

Fax: +90 216 399 44 02



Tel: +90 216 399 44 04



